

saclay

# Status of the R<sup>3</sup>B-GLAD Magnet

EXL - R<sup>3</sup>B Annual Meeting

5th of October, 2006

Jean-Éric Ducret CEA DSM DAPNIA





# Status of the R<sup>3</sup>B-GLAD Magnet GSI Large Acceptance Dipole

- Drawings
- Technical work fulfilled
- Expected delays in the construction



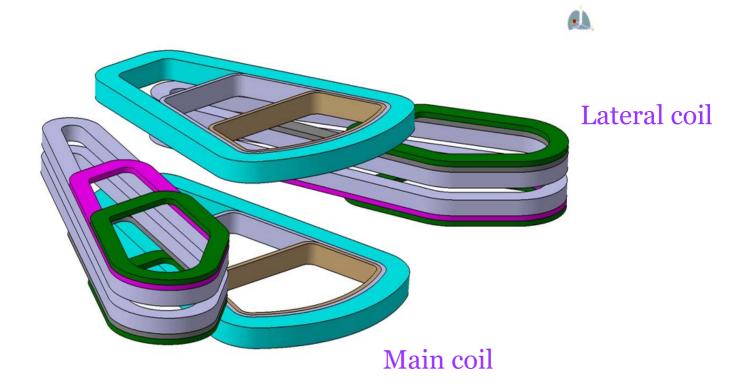




æ

saclay

# Superconducting coils





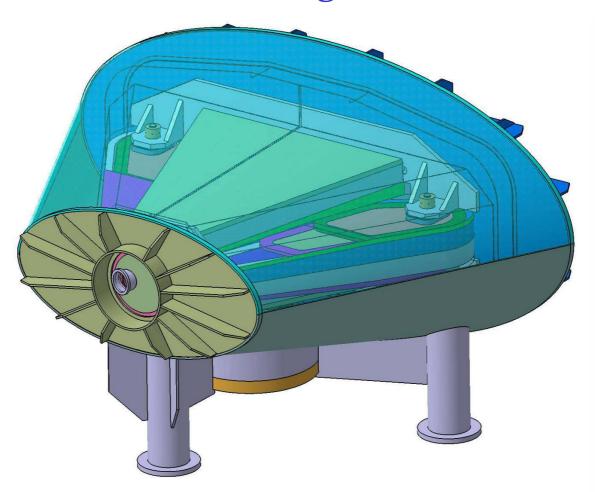




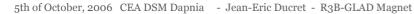
œ

saclay

# R<sup>3</sup>B magnet











# R<sup>3</sup>B magnet project-team work fulfilled

What did we do this year for the R<sup>3</sup>B – magnet?

- Started the CNI contract 515876 "DIRAC Phase 1", Oct. 1st, 2005
- Worked to follow the recommendations of the FP5-PDR
- Studied :
- The reduction of the peak field (which was equal to 7.5 T) by introducing spacers, reshaping the coils or decreasing the current density (80 A/mm²);
- A more classical protection system with an external dump resistor;
- Performed a complete 3D computation to study the very high level of the magnetic forces (300 to 400 t/m) in the coil casing and the cold mass;
- Presented this work at a Technical Design Review on the 4<sup>th</sup> of July, with emphasis on the general design and the conductor specification;
- Heard the review Committee's recommendations;
- Defined the conductor to order in the industry.









# Magnet acceptance re-definition / optimisation

#### Parameters of the magnet:

- Angular aperture +/- **80 mrad** horizontally and vertically
- Transparency to neutrons & to transport of **1 GeV** proton with HI
- Free space of **1 m** around the target, for detectors
- Vacuum connection between the beam pipe and the cryostat
- Thermal screen and thick inner vacuum vessel
- Thick cold casing around the coils to deal with the magnetic forces New geometry after **optimisation**:
- Distance from the target to the magnet entrance = 1.450 m,
- A horizontal angle of the beam direction w.r.to the magnet axis =  $14^{\circ}$
- Vertical and horizontal angles of the coils = **5**° & **18.6**°

  The fringe field around the target needs to be checked ( < 20 mT?)











saclay

4<sup>th</sup> of July, 2006 - Technical Design Review

#### Magnetic design

#### - Status:

The peak-field decreased from 7.5 T to 6.35 T, the same value in main coils and in lateral coils. This allows in the same time the temperature stability margin to increase from 1 K up to 1.5 K

- → Trying to suppress the spacers for simplicity & cost
- → Trying to reduce the current density by increasing the length of the coils

#### - Recommendation:

The field sensitivity to coil deformations, movements or misalignments should be quantified to set the requirements for the further mechanical studies.











saclay

# 4<sup>th</sup> of July, 2006 - Technical Design Review

#### **Conductor studies**

**Status: Completed** 

<u>Recommendation</u>: Our idea is confirmed, the Rutherford cable design provides sufficient stiffness & is preferable, due to a reduced number of joints

#### Winding & cold mass integration

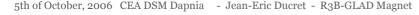
<u>Status</u>: General concept defined with further studies on the coil precompression and the casing tolerances

Recommendation: Test specimens necessary to confirm the final design, as this point is a critical issue (e.g. to ensure quench-back)

#### **Mechanical studies - Coil casing**

Status: Use of arches to reduce the coil deformation to less than 1 mm; 3D computation of the mechanical behaviour Recommendation: OK, to be further explored









# 4<sup>th</sup> of July, 2006 - Technical Design Review

#### Mechanical studies - Cryostat & Integration 2

<u>Status</u>: Conical vessel design accepted *(cost to be considered);* the stiffness of the inner vessel has been studied within the space constraints

Recommendation: The choice between 1 or 3 supports is to be decided in the detailed design

#### **Electrical circuit: Protection study & Power system**

<u>Status</u>: Conventional design of external dump resistor studied; Quench-back effect is important to keep peak temperatures down, ensuring the thermal contact between coil and casing is crucial

Recommendation: Quench calculations with less or even no quench-back should be studied









# 4<sup>th</sup> of July, 2006 - Technical Design Review

#### **Cryogenics**

<u>Status</u>: The cryogenic system based on thermo-siphon is well advanced and accepted by the committee

<u>Recommendation</u>: The concept is accepted; a more accurate analysis should be performed that include frictional losses & the possibility of vapour pocket formation in near horizontal branches

#### **Instrumentation & Control**

**Status**: Well advanced

Recommendation: Ensure a correct interface with FAIR and R<sup>3</sup>B

#### **Assembly, test and Installation**

Recommendation: Interfaces with GSI should be further studied (incl. transport and moving requirements)







## 2006/2007 – Main Tasks

- Magnetic design optimisation Oct. 2006
  - Mechanical sensitivity study & transport resolution optimisation
- Interface-definition meeting with GSI-FAIR Oct.-Nov. 2006
- Cold Mass mechanical studies
  - Cold Casing: Further coil pre-stress study 2006 Q4
  - Detailed winding & Integration study
     2007 Q1-Q2
- Technical Design Review 2 (Industrial specification) Jan. 2007
- Superconducting cable delivery and test *March Q4 2007*
- Cold Casing Order 2007 Q1 & Q2
- Winding & Integration 1 Order 2007 Q3







## Delays in the work plan

- Main sources of delay
  - In Saclay, the real start of the project was delayed (because of the difficulty of constituting a new team; as a lot of people were working on other tasks when the R<sup>3</sup>B approval decision has been known: + 3 months, *up to* + 4 months for mechanics)
    - → Real start at Saclay : 2006 Q1
  - The final assembly time was underestimated and will be increased by 7 months:
    - + 5 months before test at Saclay
    - + 4 months before test at GSI
    - 2 months (duration of the final test at GSI reduced)
      (Reason: Initially, the final assembly, mainly of vacuum, cryogenic or electric connections, was regarded as "preparation of the tests". After a detailed task analysis, it appears that it was not possible to put these tasks either in parallel with integration 2, or included in the test duration. But they should be placed between)
- Total estimated delay: 3 + 7 months
  - → Planned date for delivery: 2010 Q2







saclay

#### Milestones & Deliverables reached

| DIRAC-PHASE-1             | Task number : 11                       | Task title : R3B  |
|---------------------------|--|---|
| Milestones                | Expected                               | Done  |
| 10th month<br>= July 2006 | M11-1<br>Preliminary studies completed | 4 July 2006 <i>, at Saclay</i><br>Technical Design Review |

| DIRAC-PHASE-1 | Task number : 11                 | Task title : R3B   |
|---------------|----------------------------------|--|
| Deliverable   | Expected                         | Done   |
| D11-1         | Detailed technical design report | Technical Design Report 1<br>Validation of the conductor |

Rem: In 2007 Q1: Technical Design Review & Report 2 - Validation of the cold mass specification The set of these two reports will constitute the Detailed TDR required by E.U. contract









saclay

#### Milestones & Deliverables reached

| R3B  | Technical Proposal              | December 2005  |  |
|------|---------------------------------|--|--|
| Year | Tasks / Milestones              |  |  |
| 2005 | Q4 - Decision on<br>budget      | 3.5 M€ Dirac-Phase-1 <b>OK</b> 2.0 M€ R3B-Collaboration <i>Preparation</i>   |  |
| 2006 | Q2 - Order of<br>superconductor | Call to candidatures 26/04/06 → 29/05/06 Invitation to tender 21/06/06 → 31/07/06 Technical negotiations → September 06 Order planned for → October 2006 |  |





#### EXL- R<sup>3</sup>B Annual meeting



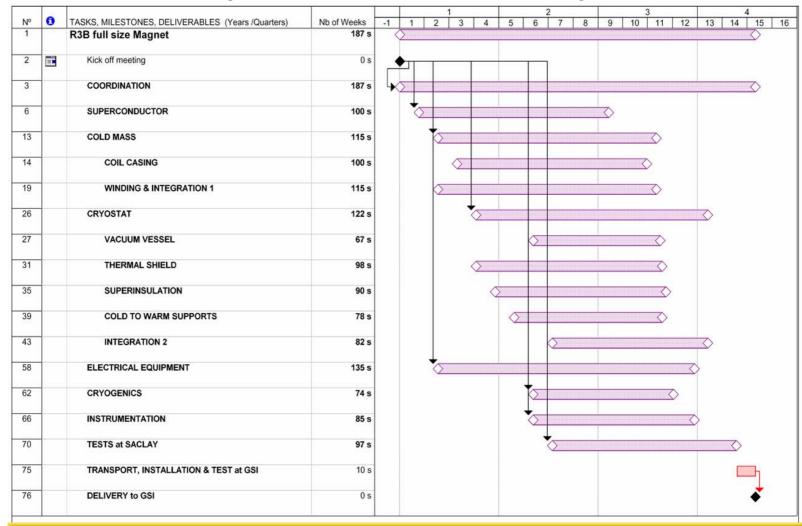


dapnia

œ

saclay

#### DIRAC Planning : Main tasks for the R3B magnet construction



#### EXL- R<sup>3</sup>B Annual meeting



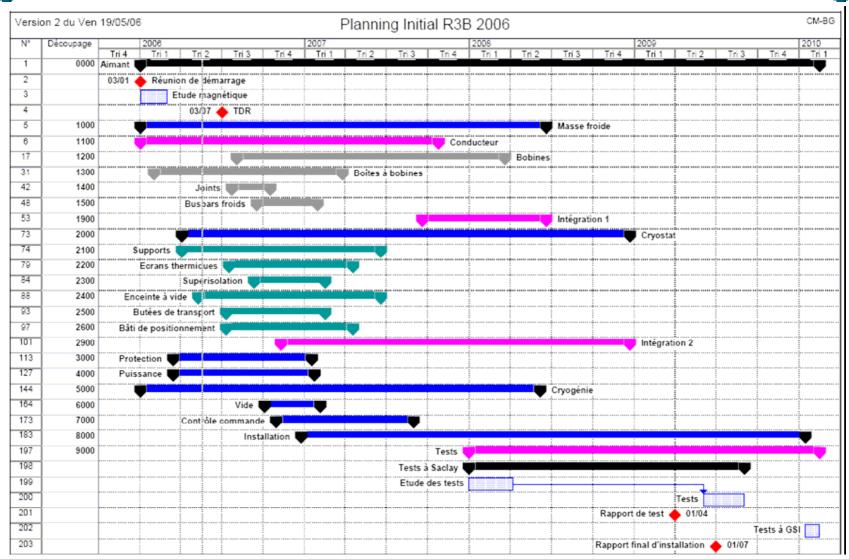




dapnia

œ

saclay







#### EXL- R<sup>3</sup>B Annual meeting

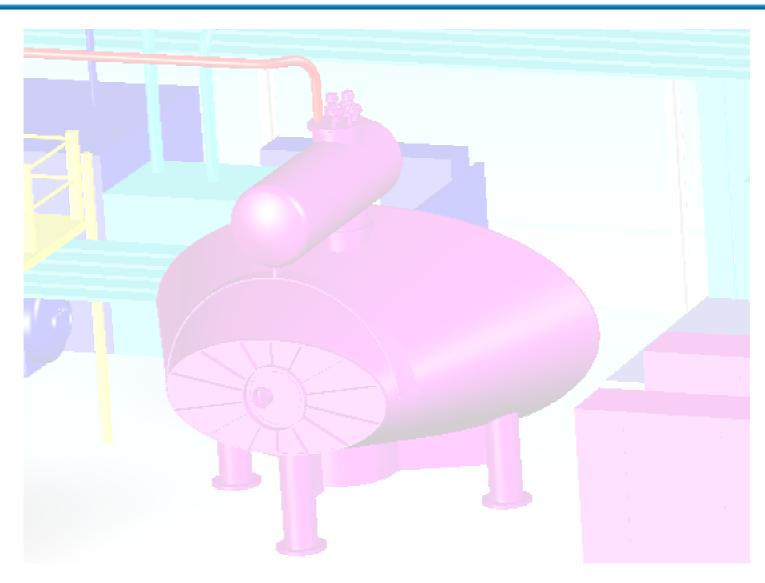
R3B-GLAD



dapnia

œ

saclay



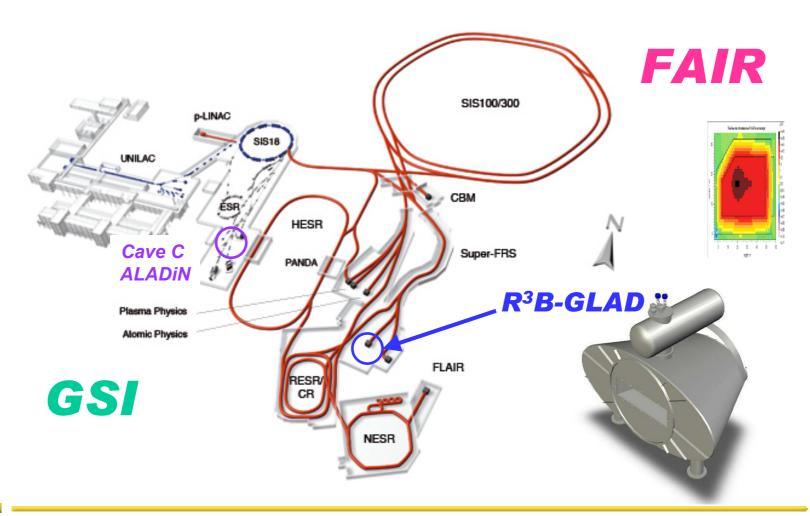




<u>e</u>

saclay

# R<sup>3</sup>B Hall in the FAIR complex











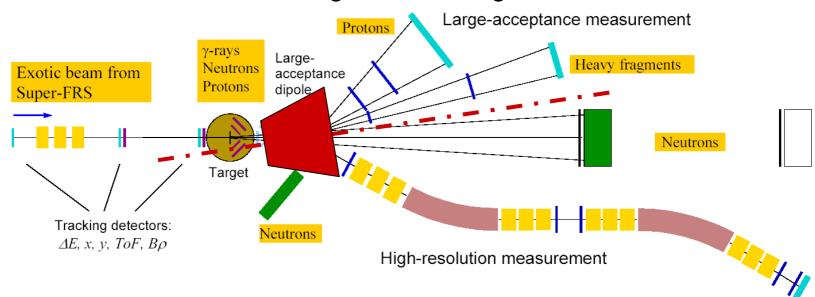


saclay

Reaction studies with Radioactive Relativistic Beams (R3B)

Physics requirements for the large-acceptance magnet:

- high heavy ion beam energies (high magnetic rigidity ~15 T.m) typically ~1 GeV/u <sup>132</sup>Sn, or 500 MeV/u <sup>8</sup>He
- kinematics forward focusing → acceptance close to 100%
- coincident detection of Neutrons & charged fragments
- detection around the target → low fringe field











#### Technical work fulfilled

#### 4 July 2006 - Technical Design Review Presentation :

**Magnet Project** 

Magnetic design

**Conductor & stability studies** 

Winding & cold mass integration

**Mechanical studies:** 

MS1 - Coil casing

MS2 - Cryostat & Integration 2

**Electrical circuit: Protection study** 

**Electrical circuit: Power system** 

**Cryogenics** 

**Control & safety systems** 

**Assembly at Saclay & GSI** 

**Final tests** 







27 March

dapnia

saclay

#### 2006 – First Year main points

- Preliminary Interface meeting with GSI-FAIR
- Magnet Protection study and Instrumentation March & April
- Preliminary Superconducting cable specification April
- Mechanical studies
   beginning in February
  - Cold mass behaviour with magnetic forces
  - Cryostat mechanical studies behaviour with pressure forces
- Magnetic design optimisation (peakfield)
- Superconducting cable specification May-June
- Technical Design Review 1 (Conductor validation) 4 July
- Check of the Large Acceptance of the present cryostat design September
- Superconducting cable Order (October)

